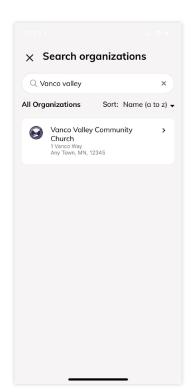
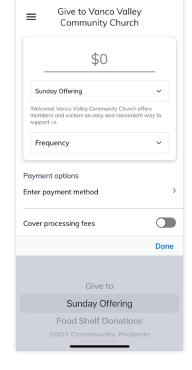
HOW TO GIVE USING VANCO MOBILE

Support our ministries from anywhere. Go to the App Store or Google Play to download the Vanco Mobile app for free.





1. Search for Our Church and Amount

Enter our church's name or use the invite code and click Search. Then, select our church.

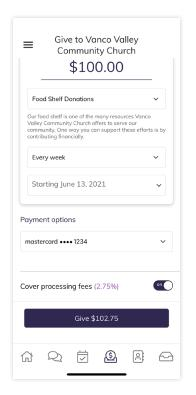
2. Select Your Fund

Select your fund and donation frequency, then select your payment method.



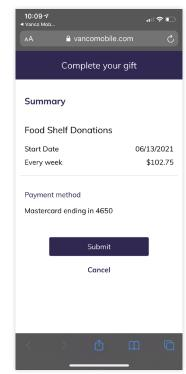
3. Enter Payment Method

Select a payment method and enter your credit card, debit card or bank account information. You can save this payment method for future donations.



4. Choose to Cover **Processing Fees**

You can choose to cover the donation processing fees by adding a small amount on top of your gift. Click the button to opt in.



5. Complete Your **Donation**

Review and complete your gift by clicking Submit.

